The Auk 118(1):231-236, 2001

Anomalous Variation in Mitochondrial Genomes of White-crowned (Zonotrichia leucophrys) and Golden-crowned (Z. atricapilla) Sparrows: Pseudogenes, Hybridization, or Incomplete Lineage Sorting?

JASON D. WECKSTEIN, ¹³ ROBERT M. ZINK, ¹ RACHELLE C. BLACKWELL-RAGO, ¹ AND DOUGLAS A. NELSON² ¹Bell Museum of Natural History, and Department of Ecology, Evolution and Behavior, 100 Ecology Building, University of Minnesota, St. Paul, Minnesota 55108-6097, USA; and ²Borror Laboratory of Bioacoustics, and Department of Zoology, 1735 Neil Avenue, The Ohio State University, Columbus, Ohio 43210-1293, USA

The White-crowned Sparrow (Zonotrichia leucophrys) is a common breeding bird in scrubby habitat of the Pacific coast, montane, and boreal regions of North America; five subspecies are recognized (Fig. 1A). The Golden-crowned Sparrow (Z. atricapilla) has a more restricted breeding range and is not subdivided into subspecies (Fig. 1B). The full species status of these two sparrows is undisputed by ornithologists. Despite considerable breeding season sympatry, there are few hybrids known. Because a previous restriction site analysis (Zink et al. 1991) of mitochondrial DNA (mtDNA) suggested that these two species are very closely related, we compared mtDNA sequences and allozyme data from those species and the other North American congeners (Z. querula, Z. albicollis).

Partial sequences from two mitochondrial genes in Golden-crowned and White-crowned sparrows were virtually identical. Neither species is reciprocally monophyletic in a haplotype tree, and two haplotypes are shared between several White-crowned and Golden-crowned sparrows. Considered together, Z. leucophrys and Z. atricapilla mtDNA sequences possess less variation than that found in single populations of passeriform bird species. In contrast, one fixed allozyme difference and several frequency differences (Zink 1982) indicated that Z. leucophrys and Z. atricapilla have been evolving independently for a considerable period of time. In this paper, we evaluate four possible explanations that could account for that anomalous lack of mtDNA differentiation between Z. leucophrys and Z. atricapilla: (1) accidental amplification of a nuclear pseudogene, (2) hybrid origin of either Z. leucophrys or Z. atricapilla, (3) incomplete lineage sorting, or (4) past introgressive hybridization.

Materials and Methods.—We sequenced 985 base pairs (bp) from the mtDNA genome in each of 13 Golden-crowned and 22 White-crowned sparrows

that encompassed all described subspecies. Of these 985 bp, 433 bp are from a coding gene, cytochromeb, and 552 bp are from the non-coding mtDNA control region. DNA was extracted from muscle using standard methods (Ellegren 1992, Lansman et al. 1981). We used the polymerase chain reaction (Kocher et al. 1989) and standard thermocycling regimes to amplify a 433 bp segment of the mtDNA cytochrome-b gene with primers L14841 (Kocher et al. LCBKLICKA (5'-CCTTTACTATGGCTCA-TACC, designed by the authors), and H15299 (Hackett 1992), and a 1,000 bp segment of the mtDNA control region with primers LCR4 and HPHE-1 (Tarr 1993). We used the above-listed primers and standard dideoxy DNA sequencing methods (Hillis et al. 1990) to obtain 433 bp of sequence from the cytochrome-b gene and 552 bp of the mtDNA control region. The extreme similarity of the sequences allowed us to align them visually. Each unique sequence was considered a haplotype, and only one representative of each haplotype was used for phylogenetic analysis. Harris' Sparrow (Z. querula) and White-throated Sparrow (Z. albicollis), the closest relatives to White-crowned and Golden-crowned sparrows (Zink and Blackwell 1996), were used as outgroups to root the crowned sparrow haplotype tree. We used the computer programs PAUP (Swofford 1990) for phylogenetic analysis, MEGA (Kumar et al. 1993) to compute pairwise Kimura (1980) two-parameter distances, and Arlequin (Schneider et al. 1997) to compute nucleotide diversity (π). Collecting localities, collection dates, specimen voucher numbers, and sequences are associated with the GenBank accession numbers (U40173, U40175, U40185, U40186, AF305744-AF305776, AF308245-AF308281, AY008087-AY008123). We used allozyme data from Zink (1982), who analyzed 39 presumptive loci using standard starch gel electrophoresis.

Results and Discussion.—Four salient findings emerged: (1) we found extraordinarily low levels of sequence divergence between Z. leucophrys and Z. atricapilla, despite distinct plumage, song, and allozymes (Zink 1982); (2) some individuals of Z. leucophrys and Z. atricapilla share mtDNA haplotypes; (3) nucleotide diversity within the pool of Z. leucophrys

³ Current Address: Department of Biological Sciences and Museum of Natural Science, 119 Foster Hall, Louisiana State University, Baton Rouge, Louisiana 70803-3216, USA. E-mail: jweckst@unix1. sncc.lsu.edu.

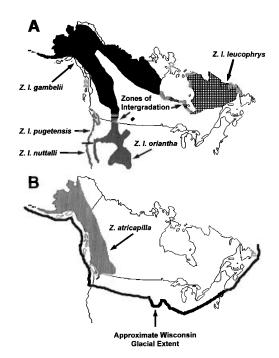



FIG. 1. Maps showing (A) distribution of five *Z. leucophrys* subspecies and (B) distribution of *Z. atricapilla* and approximate extent of glaciation during the Wisconsin glacial age.

and Z. atricapilla sequences is extremely low; and (4) Z. leucophrys and Z. atricapilla are not reciprocally monophyletic.

First, allozyme distance (Rogers 1972) between these two undisputed species was 0.0448 (Zink 1982), whereas Kimura (1980) two-parameter distances computed from mtDNA sequences ranged from 0 to 0.62% and averaged 0.24% over all individuals. Comparison of relative mtDNA and allozyme distances places the discrepancy in perspective (Fig. 2). MtDNA distance between White-crowned and Golden-crowned sparrows is very short relative to their congeners, whereas the allozyme distance is relatively longer. MtDNA evolves as rapidly or more rapidly than allozymes (Brown et al. 1979); therefore, given the observed allozyme distance (0.0448), divergence between mtDNA haplotypes of the two sparrow species should be an order of magnitude greater than that observed. In a comparison (not shown) of 122 pairs of passeriform mtDNA and allozyme distances, we found no pairs of species that showed a similar pattern.

Second, some individuals of three White-crowned Sparrow subspecies, including Z. I. oriantha, Z. I. pugetensis, and Z. I. nuttalli, share two haplotypes with Z. atricapilla; however, none of those subspecies currently exists sympatrically with Z. atricapilla during the breeding season (Fig. 1).






FIG. 2. UPGMA phenograms based on distances calculated using (A) mtDNA sequences (Kimura [1980] two-parameter distance) and (B) allozymes (Rogers' [1972] D). In comparison with distances depicted in the allozyme tree, the mtDNA phenogram shows a much shorter distance between *Z. leucophrys* and *Z. atricapilla* relative to their distances from *Z. querula* and *Z. albicollis*.

Third, calculations of nucleotide diversity ($\pi \pm SD$) for White-crowned Sparrow (0.0019 \pm 0.0013), Golden-crowned Sparrow (0.0016 \pm 0.0011), and both sparrows pooled (0.0021 \pm 0.0013) are at the low extreme of ranges that are typical for many populations of Song Sparrow (*Melospiza melodia*) and Red-winged Blackbird (*Agelaius phoeniceus*) which range from 0.00095 to 0.008, and 0.00132 to 0.00507, respectively (Fry and Zink 1998). Observed blindly, such low nucleotide diversity values from pooled White-crowned and Golden-crowned sparrow mtDNA sequences would suggest that we sampled individuals from one population of a single species.

Fourth, White-crowned and Golden-crowned sparrows are not reciprocally monophyletic (Fig. 3). Thus, instead of two monophyletic lineages with relatively divergent and phylogenetically distinct mtDNA genomes, *Z. leucophrys* and *Z. atricapilla* share a set of genomes as similar as those typically found in a single avian population.

Several explanations could account for the anomalously low mtDNA distances, low nucleotide diversity (π) , paraphyly, and sharing of identical mtDNA sequences among individuals of two undisputed species. We may have amplified and sequenced a

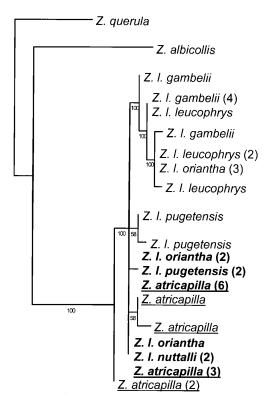


Fig. 3. Phylogram of a 50% majority rule consensus of the 19 shortest trees generated using the Branch-and-bound algorithm in PAUP (Swofford 1990) (tree length = 53 steps, CI = 0.89, RI = 0.81). Haplotypes shared by both Z. leucophrys and Z. atricapilla are in bold. Two haplotypes shared by Z. leucophrys and Z. atricapilla differ by 0.2% Kimura (1980) two-parameter sequence divergence. All haplotypes carried by Z. atricapilla are underlined. Nodes shared by more than 50% of the 19 shortest trees are labeled with a percentage. Relative branch lengths represent the number of characters mapped onto the particular internode. The uppermost clade containing all Z. l. leucophrys, Z. l. gambelii, and three Z. l. oriantha is supported by one unambiguous symapomorphy.

slowly evolving nuclear copy of targeted mitochondrial genes (Zhang and Hewitt 1996). Second, either Z. leucophrys or Z. atricapilla could be a hybrid species with an ancestral female parent of the other species. Third, Z. leucophrys and Z. atricapilla could be extremely recently separated from their common ancestor. Lastly, limited hybridization between Z. leucophrys and Z. atricapilla could have resulted in capture and introgression of the mtDNA genome of one species into the other (Wilson and Bernatchez 1998).

Genes from the mtDNA genome can be integrated into the nuclear genome (Arctander 1995, Zhang and Hewitt 1996). Nuclear copies of mitochondrial genes evolve much more slowly than their mitochondrial homologs (Zhang and Hewitt 1996) and could yield a pattern of extreme sequence similarity much like the one we have documented. However, it is unlikely that we sequenced a nuclear copy of the targeted mtDNA genes because our sequence data come in part from ultrapurified mtDNA samples (Zink et al. 1991). With nuclear copies, one expects relatively few haplotypes, whereas we observed a large number of haplotypes among individuals surveyed. Furthermore, protein coding sequence from cytochrome-b translates without stop codons or frameshift mutations, and we sequenced two separate regions of the mtDNA genome. Finally, our sequence data are consistent with restriction site analysis (Zink et al. 1991), in which nuclear homologs of mitochondrial genes are not a factor.

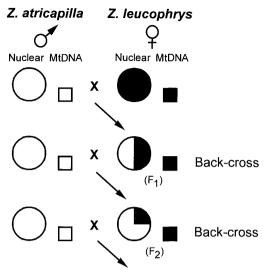
The Golden-crowned Sparrow might be a hybrid taxon, produced by a mating between a Whitecrowned Sparrow female (hence, identical mtDNA) and a male from a closely related congener, the White-throated Sparrow. Hybrid taxa are morphologically intermediate and polymorphic at allozyme loci diagnostic for parental species, and also carry the mtDNA of the female parental species (DeMarais et al. 1992). The hybrid origin hypothesis is effectively ruled out for Z. leucophrys or Z. atricapilla by lack of loci polymorphic for alleles fixed in other Zonotrichia. Furthermore, one fixed difference between Z. leucophrys and Z. atricapilla at the SDH locus and frequency differences at 13 out of 39 loci suggest that White-crowned and Golden-crowned sparrows have been evolving independently for a considerable period (Zink 1982).

Recent speciation and a lack of time for the phylogenetic sorting of lineages can result in individuals from different species sharing ancestral mtDNA haplotypes (Avise et al. 1990). For example, Klicka et al. (1999) showed that (recent) speciation of the Timberline Sparrow (Spizella taverneri) is as yet unaccompanied by complete lineage sorting. The Whitecrowned and Golden-crowned sparrow haplotype tree (Fig. 3) also does not reflect species limits, which is a signature of either recent isolation of species or recent transfer of the mtDNA genome from one species into another. Although recent speciation is consistent with our mtDNA data, it is unlikely given the magnitude of morphological and allozymic differences (Fig. 2) between these two species. Because nuclear genes require four times as long to coalesce than mitochondrial genes, owing to differences in effective population size (Avise 2000), if nuclear loci suggest that species are well differentiated, it follows that mitochondrial comparisons should be even more differentiated. In all known examples, significant allozyme differentiation is accompanied by substantial and diagnostic mtDNA differences, unless hybridization is suspected.

Although we cannot entirely rule out the recent speciation hypothesis, we believe that anomalously low mtDNA distances, low nucleotide diversity (π) , and sharing of identical mtDNA sequences concomitant with each species having its own distinctive phenotype and allozymes is consistent with a past limited hybridization event between Z. leucophrys and Z. atricapilla. Two modern specimen records of Z. l. gambelii × Z. atricapilla hybrids (Miller 1940, Morton and Mewaldt 1960) suggest that those species have the ability to hybridize; however, they are not hybridizing extensively today (on the basis of few documented hybrid individuals), or in the past (on the basis of the fixed allozyme difference). Northern subspecies of White-crowned Sparrow including Z. l. gambelii, which is currently sympatric with Golden-crowned Sparrow, and Z. l. leucophrys do not share identical mtDNA sequences with Z. atricapilla, and they differ from it by 1-6 bp. Curiously, three of the western subspecies (*Z. l. pugetensis*, *Z. l. nuttalli*, and Z. l. oriantha), which do not currently overlap in breeding range with Z. atricapilla (Fig. 1), have individuals with sequence identical to many Goldencrowned Sparrows (Fig. 3).

We hypothesize that limited hybridization occurred when Golden-crowned Sparrows were forced into sympatry with Z. l. oriantha, Z. l. pugetensis, and Z. l. nuttalli during one of the most recent Pleistocene glaciations (Fig. 1), when many North American bird populations were displaced into refugia south of the ice (Rand 1948). As species become rare (Avise and Saunders 1984, Wayne et al. 1992) and environmental disturbances increase (Lamb and Avise 1986, Lehman et al. 1991), hybridization becomes more frequent. Hybridization was probably sporadic because it did not result in the breakdown of the fixed allozymic difference (Carr et al. 1986, Tegelström 1987; see Fig. 4). We suggest that time frame for the hybridization because individuals assayed differ by an average of 0.24%, indicating a recent origin of extant haplotypes. That gambelii and leucophrys were not involved in the hybridization is suggested by the single base pair they share, which differs from most oriantha and from nuttalli and pugetensis. Thus, the extremely low level of variation found in Z. leucophrys and Z. atricapilla is consistent with limited hybridization in the Late Pleistocene, which likely resulted in the capture, introgression, and replacement of the mtDNA genome of one of those species into the other.

Similar anomalous patterns have been discovered in the skuas (Stercorariidae). Based on mtDNA sequences, nuclear genetic variation, and the distribution of ectoparasitic chewing lice, Stercorarius pomarinus is more closely related to the Catharacta skuas than it is to the other two other congeneric species of Stercorarius (parasiticus and longicaudus) (Cohen et al.



Leads to Z. atricapilla with mtDNA of Z. leucophrys

FIG. 4. Diagram of a hypothetical hybridization process showing how back-crossing to the paternal donor could ultimately yield a population with *Z. leucophrys* mtDNA and a *Z. atricapilla* nuclear genome. Nuclear genomes are represented by circles and mtDNA genomes are represented by squares. *Zonotrichia leucophrys* DNA is represented by blackening of the circle or square (e.g. a half blackened circle contains one half *Z. leucophrys* and one half *Z. atricapilla* nuclear DNA).

1997), the latter of which share many plumage and body size characteristics with *S. pomarinus* (Andersson 1999b). Andersson (1999a, b) suggests that hybridization between *S. pomarinus* and *C. skua* explains apparent conflict between molecular and morphological results.

A small amount of interspecific gene flow permits transmission of one species' mtDNA genome into another species (Takahata and Slatkin 1984). Moreover, several mechanisms can accelerate the rate of mtDNA replacement. First, an adaptive mutation in the mtDNA genome of the female parent can lead to a "selective sweep," and ultimate fixation of one haplotype in two hybridizing populations (Rand 1996, Ballard and Kreitman 1994). Second, population bottlenecks during glaciation (Hewitt 1996) and resultant genetic drift (Arnold 1993) could accelerate the rate of mtDNA replacement. Distinguishing between those alternatives is difficult because each leaves similar genetic imprints on subsequent population structure. For example, bottlenecks and natural selection during a selective sweep, can yield significant values of Tajima's D-statistic (Rand 1996, Tajima 1989), which tests for departures from neutral evolution expectations. Tajima's D-value for Golden-crowned Sparrow was -0.16 and that for White-crowned Sparrow was 0.48; neither value is statistically significant. However, negative values are expected if haplotypes have been under selection or populations went through a bottleneck. Thus, values of Tajima's test are of the sign expected if mtDNA transmission went from White-crowned into Golden-crowned sparrows. The much larger range of the former species also suggests this direction of transmission. Hence, the surviving mtDNA genome could be that of *Z. leucophrys*, but this merits further consideration.

Our results have implications for molecular clocks. Past hybridization, and reliance solely on mtDNA sequence data (a uniparentally transmitted marker), can lead to incorrect inferences of time since separation and could lead to reconstruction of incorrect patterns of evolutionary history. Zonotrichia leucophrys and Z. atricapilla are almost certainly not as recently isolated as comparison of their mtDNA genomes would suggest. In fact, on the basis solely of mtDNA, one would hypothesize an extremely rapid rate of morphological and song evolution, including the complex system of song dialects that exists in the White-crowned Sparrow. In our study, the phylogenetic pattern of the Zonotrichia sparrows was not obscured, because the mtDNA genome transfer occurred between sister taxa. However, reliance solely on mtDNA could lead to incorrect phylogenetic inferences when hybridization is not limited to nearest relatives, as is often the case in birds (Zink and McKitrick 1995).

Acknowledgments.—We thank C. Cicero, Museum of Vertebrate Zoology; G. Barrowclough, American Museum of Natural History; D. Cothran, Point Reyes Bird Observatory's Terrestrial Program; S. Edwards, Burke Museum; D. Willard, Field Museum; and D. Gibson, University of Alaska Museum, for specimen loans. We are grateful to the Canadian Fish and Wildlife Service, U.S. Fish and Wildlife Service, and the Idaho Department of Fish and Game for providing scientific collection permits. M. Cohn-Haft, A. Fry, A. Kessen, J. Klicka, K. Naoki, D. Lane, S. M. Lanyon, K. G. McCracken, D. F. McKinney, R. G. Moyle, R. Prum, J. V. Remsen, F. Sheldon, S. Weller, and two anonymous reviewers made helpful comments on the manuscript. This work was supported in part by a Dayton Fellowship to J.D.W. and a National Science Foundation grant to R.M.Z.

LITERATURE CITED

- Andersson, M. 1999a. Hybridization and skua phylogeny. Proceedings of the Royal Society of London Series B 266:1579–1585.
- Andersson, M. 1999b. Phylogeny, plumage evolution and neoteny in skuas Stercorariidae. Journal of Avian Biology 30:205–215.

- ARCTANDER, P. 1995. Comparison of a mitochondrial gene and a corresponding nuclear pseudogene. Proceedings of the Royal Society of London Series B 263:13–19.
- Arnold, J. 1993. Cytonuclear disequilibria in hybrid zones. Annual Review of Ecology and Systematics 24:521–554.
- AVISE, J. C. 2000. Phylogeography. Harvard University Press, Cambridge, Massachusetts.
- AVISE, J. C., C. D. ANKNEY, AND W. S. NELSON. 1990. Mitochondrial gene trees and the evolutionary relationship of Mallard and Black Ducks. Evolution 44:1109–1119.
- Avise, J. C., and N. C. Saunders. 1984. Hybridization and introgression among species of sunfish (*Lepomis*): Analysis by mitochondrial DNA and allozyme markers. Genetics 108:237–255.
- Ballard, J. W., and M. Kreitman. 1994. Unraveling selection in the mitochodrial genome of *Drosophila*. Genetics 138:757–772.
- Brown, W. M., M. George, Jr., AND A. C. WILSON. 1979. Rapid evolution of animal mitochondrial DNA. Proceedings of the National Academy of Sciences USA 76:1967–1971.
- CARR, S. M., S. W. BALLINGER, J. N. DERR, L. H. BLAN-KENSHIP, AND J. W. BICKHAM. 1986. Mitochondrial DNA analysis of hybridization between sympatric white-tailed deer and mule deer in west Texas. Proceedings of the National Academy of Sciences USA 83:9576–9580.
- COHEN, B. L., A. J. BAKER, K. BLECHSCHMIDT, D. L. DITTMANN, R. W. FURNESS, J. A. GERWIN, A. J. HELBIG, J. DE KORTE, H. D. MARSHALL, R. L. PALMA, H.-U. PETER, R. RAMLI, I. SIEBOLD, M. S. WILLCOX, R. H. WILSON, AND R. M. ZINK. 1997. Enigmatic phylogeny of skuas (Aves: Stercorariidae). Proceedings of the Royal Society of London Series B 264:181–190.
- DEMARAIS, B. D., T. E. DOWLING, M. E. DOUGLAS, W. L. MINCKLEY, AND P. D. MARSH. 1992. Origin of Gila seminuda (Teleostei: Cyprinidae) through introgressive hybridization: Implications for evolution and conservation. Proceedings of the National Academy of Sciences USA 89:2747–2751.
- ELLEGREN, H. 1992. Polymerase-chain-reaction (PCR) analysis of microsatellites—A new approach to studies of genetic relationships in birds. Auk 109:886–895.
- FRY, A. J., AND R. M. ZINK. 1998. Geographic analysis of nucleotide diversity and Song Sparrow (Aves: Emberizidae) population history. Molecular Ecology 7:1303–1313.
- HACKETT, S. J. 1992. Phylogenies and biogeography of Central American birds. Ph.D. dissertation, Louisiana State University, Baton Rouge.
- HEWITT, G. M. 1996. Some genetic consequences of ice ages, and their role in divergence and speciation. Biological Journal of the Linnaean Society 58:247–276.

- HILLIS, D. M., A. LARSON, S. K. DAVIS, AND E. A. ZIM-MER. 1990. Nucleic acids III: Sequencing. Pages 318–370 *in* Molecular Systematics (D. M. Hillis and C. Moritz, Eds.). Sinauer Associates, Sunderland, Massachusetts.
- KIMURA, M. 1980. A simple method for estimating evolutionary rate of base substitutions through comparative studies of nucleotide sequences. Journal of Molecular Evolution 16:111–120.
- KLICKA, J., R. M. ZINK, J. C. BARLOW, W. B. McGIL-LIVRAY, AND T. J. DOYLE. 1999. Evidence supporting the recent origin and species status of the Timberline Sparrow. Condor 101:577–588.
- KOCHER, T. D., W. K. THOMAS, A. MEYER, S. V. ED-WARDS, S. PÄÄBO, F. X. VILLABLANCA, AND A. C. WILSON. 1989. Dynamics of mitochondrial DNA evolution in animals: Amplification and sequencing with conserved primers. Proceedings of the National Academy of Sciences USA 86: 6196–6200.
- KUMAR, S., K. TAMURA, AND M. NEI. 1993. MEGA: Molecular Evolutionary Genetics Analysis, version 1.01. Pennsylvania State University, University Park.
- LAMB, T., AND J. C. AVISE. 1986. Directional introgression of mitochondrial DNA in a hybrid population of tree frogs: The influence of mating behavior. Proceedings of the National Academy of Sciences USA 83:2526–2530.
- Lansman, R. A., R. O. Shade, J. F. Shapira, and J. C. Avise. 1981. The use of restriction endonucleases to measure mitochondrial DNA sequence relatedness in natural populations III. Techniques and potential applications. Journal of Molecular Evolution 17:214–226.
- LEHMAN, N., A. EISENHAWER, K. HANSEN, L. D. MECH, R. O. PETERSON, P. J. P. GOGAN, AND R. K. WAYNE. 1991. Introgression of coyote mitochodrial DNA into sympatric North American gray wolf populations. Evolution 45:104–119.
- MILLER, A. H. 1940. A hybrid between Zonotrichia coronata and Zonotrichia leucophrys. Condor 42:45– 48.
- MORTON, M. L., AND L. R. MEWALDT. 1960. Further evidence of hybridization between *Zonotrichia atricapilla* and *Zonotrichia leucophrys*. Condor 62: 485–486.
- RAND, A. L. 1948. Glaciation, an isolating factor in speciation. Evolution 2:314–321.
- RAND, D. M. 1996. Neutrality tests of molecular markers and the connection between DNA polymorphism, demography, and conservation biology. Conservation Biology 10:665–671.

- Rogers, J. S. 1972. Measures of genetic similarity and genetic distance. University of Texas Publications 7213:145–153.
- Schneider, S., J.-M. Keuffer, D. Roessli, and L. Excoffier. 1997. ARLEQUIN: A software for population genetic data analysis. Genetic and Biometry Laboratory, University of Geneva, Switzerland.
- Swofford, D. L. 1990. PAUP. Phylogenetic Analysis Using Parsimony, version 3.0. Illinois Natural History Survey, Champaign.
- TAJIMA, F. 1989. Statistical method for testing the neutral mutation hypothesis by DNA polymorphism. Genetics 123:585–595.
- Takahata, N., and M. Slatkin. 1984. Mitochondrial gene flow. Proceedings of the National Academy of Sciences USA 81:1764–1767.
- TARR, C. L. 1993. Primers for amplification and determination of mitochondrial control-region sequences in oscine passerines. Molecular Ecology 4:527–529.
- Tegelström, H. 1987. Transfer of mitochodrial DNA from the northern red-backed vole (*Clethrionomys rutilus*) to the bank vole (*C. glareolus*). Journal of Molecular Evolution 24:218–227.
- WAYNE, R. K., N. LEHMAN, M. W. ALLARD, AND R. L. HONEYCUTT. 1992. Mitochondrial DNA variability of the gray wolf: Genetic consequences of population decline and habitat fragmentation. Conservation Biology 6:559–569.
- WILSON, C. C., AND L. BERNATCHEZ. 1998. The ghost of hybrids past: Fixation of arctic charr (*Salvelinus alpinus*) mitochondrial DNA in an introgressed population of lake trout (*S. namaycush*). Molecular Ecology 7:127–132.
- ZHANG, D., AND G. M. HEWITT. 1996. Nuclear integrations: Challenges for mitochondrial DNA markers. Trends in Ecology and Evolution 11: 247–251.
- ZINK, R. M. 1982. Patterns of genic and morphologic variation among sparrows in the genera Zonotrichia, Melospiza, Junco, and Passerella. Auk 99: 632–649.
- ZINK, R. M., AND R. C. BLACKWELL. 1996. Patterns of allozyme, mitochondrial DNA, and morphometric variation in four sparrow genera. Auk 113: 59–67.
- ZINK, R. M., D. L. DITTMANN, AND W. L. ROOTES. 1991. Mitochondrial DNA variation and the phylogeny of *Zonotrichia*. Auk 108:578–584.
- ZINK, R. M., AND M. C. MCKITRICK. 1995. The debate about species concepts and its implications for ornithology. Auk 112:701–719.
- Received 13 September, 1999, accepted 12 September, 2000.

Associate Editor: R. Prum